





April 2014

Great news - we have the Click and Collect function in e-retailer ready for release.

This introduces a new shipping method called Click and Collect which will allow a customer to nominate which branch they wish to pick a product up from. Rules behind the scenes will determine if the stock the customer has ordered must be present at the

Read in this newsletter about:

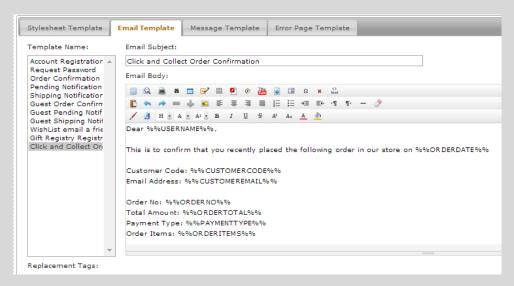
- Click & Collect
- Mouse Over
- Quick View
- Search now uses UDF table
- Order Number Sequence

selected branch only - or it may alternatively exist at any branch and you must determine the best method of sending it to the nominated branch.



Because a situation can arise where the customer wishes to pick up product in a short time frame there is the option to send an email directly to the branch so that the pick can be expedited quickly. To enable this the email address of each branch may now be maintained within e-retailer. There is a new email template for Click and Collect where you can inform the customer of the procedures for this type of order and the likely availability timeframe.

Changing the email template









Setting Click and Collect as a Shipping Method

Country Definition Shipping Option Shipping Method	Shipping Rate Third-Party Logistics			
Shipping Method	Click & SequenceEstimate Days Collect	Tracking URL ({0}: Tracking No.)	Cart items must be present	Send confirmation / to branch
Update Cancel Click & Collect	2 Days		Selecte 🔻	

Set Shipping Rate with zero value

Home > Admin > Store > Shipping						
Country Definition Shipping Option Shipping Method Shipping Rate Third-Party Logistics						
	Shipping Option	Shipping Method	From	То	Туре	Value
Edit Delete	Auckland	Courier - Local	0.00	999999.00	Add	0.00
Edit Delete	Australia	Courier - South Island	0.00	999999.00	Add	15.00
Edit Delete	Free Shipping	Free Delivery	0.00	999999.00	Add	0.00
Edit Delete	New Zealand	Click & Collect	0.00	999999.00	Add	0.00

Setting the email addresses at branch level (Stock availability page is renamed branches)

Home > Admin > Store > Branches

Branches							
Branches	Used in stock availability calculation	Show on branch availability list	Html page	page Sequence Email address			
Auckland	×.	×.	7] [0		sales@highlightalbany.🔂
Christchurch			•		0		sales@highlightchch.co.n:

Click and Collect method will appear at the checkout page:

Home Terms and Con Gift Registry	ditions Delivery Con	tact Us About e-retailer	Videos Online	Search by Size
BRUCES FLASH STUFF	1. Customer Details >>> 2	2. Shipping >>> 3. Payment >>	> 4. Order Confirmatio	n
Womens				Payment >>
Mens				
Motor Cycle	Shipping Metho	bd		
Gifts				
Books			NZD\$	
iewellery	Ocourier - Local - 1		0.00	
ootwear			NZD\$	
Models	OFree Delivery		0.00 NZD\$	
Health	Click & Collect - 2		0.00	
Plants	Items will be colle	ected from Select a branch	•	
Roofing	Items win be con	Select a branch		
Wrapping		Auckland Christchurch	be \$NZ 57.50	
Home Furniture	Comments			
LOOKBOOK				
Winter 2012]
Summer 2013				



e	retaile), SL	Kudos Kudos
	Order Number: Order Status:	010355	
	Order Placed:	Received Order, Awaiting Payment Edit 14 Apr 2014, 10:11 a.m.	
	Placed By: Shipping Address:	Bruce Hutchings (bruce@kudossolutions.co.nz) Billing Address:	_
	Mr. Bruce Hutchings Kudos Solutions Ltd 09 57 11151 12c Piermark Drive Albany Auckland 0632	Edit Mr. Bruce Hutchings Kudos Solutions Ltd 09 57 11151 12c Piermark Drive Albany Auckland 0632	
	New Zealand Shipping Method: Click & Collect	New Zealand	- 11

The branch address details that the system uses are those set against the branch in eretailer.





Mouse Over

e

retailer

This function allows the image to switch when a mouse is moved over it. Options control the way in which the image changes.

Select the option from Store/Configuration/Category Page

Switch product images		
Disabled: 🔘		
On hover: 🖲	2	•
On sector within image: 🔘	3	•

If you would like it to switch between the first two images loaded for the product then select on hover. When you hover over the image it will switch to the alternate image - when you mouse away from the image it will revert to the original.



If you would like it to switch images when you move through the sectors within the image then the "on sector within image" option above may be set to 2 otr 3 images.







Quick View

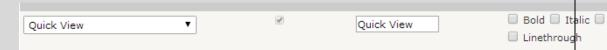
8

retailer

This allows a customer to select a product from the category page and instead of it moving to a full product screen it simply pops up an overlay on the category page - meaning that when you click out it reverts to the category page. This speeds up the process when a customer is browsing through a range of products.

In configuration/product description

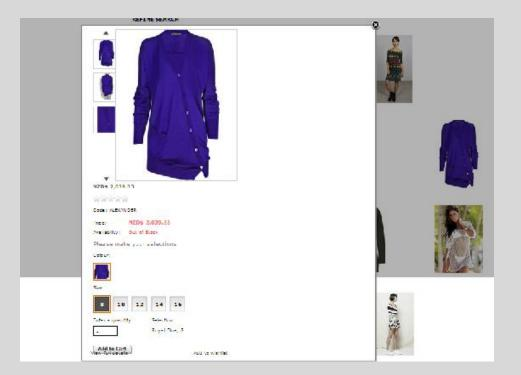
Select Quickview from the drop down menu.





Now when viewing the category page the words "quick view" will appear.

Clicking on "Quick View" will then give a pop-up overlay where the details can be seen and on exiting the screen reverts to the category page.









Search now uses the UDF table

The search facility now also uses the User Defined Fields (UDF) in e-retailer.

Order Number Sequence Number

When e-retailer allocates the first customer order number it starts with 1000. A number of customers have struck a problem where this sequence number has clashed with other wholesale orders that have been processed through the order Processing module in Counter Intelligence.

Therefore e-retailer now commences with a sequence number of 500001 in new sites.

